


Ring Around the Garden

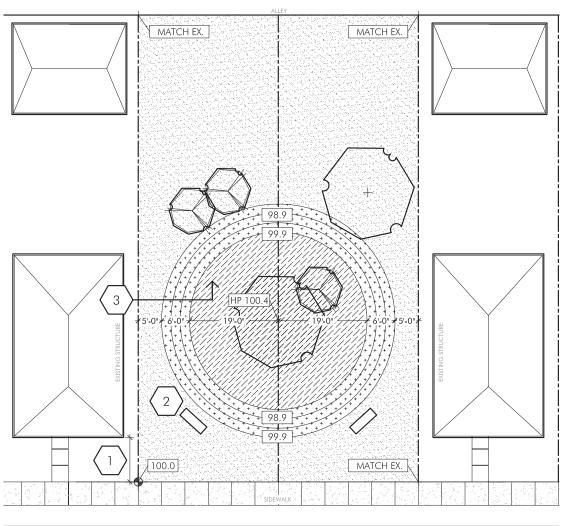
Image Source: Sosanna., "Redbud_Bee.JPG" 30 March 2015 via Wikimedia CC BY-SA 4.0



Ring Around The Garden Construction Plan

Design Notes				
1.	It is the responsibility of the contractor to construct treatment in accordance with the published specifications of <u>Detroit Future City Field Guide to Working with Lots</u> . This information is available at www.DFC-lots.com			
2.	Existing grade is assumed to be +100.0.			
	Grades are relative and should be adjusted to work with the topography of the selected site.			
3.	This lot design is intended for two 30′ x 100′ lots.			
Keyed Note	es			
1	Align edge of planting ring with adjacent structures as shown.			
2	Plan illustrates location of optional benches. Consult with owner to determine whether benches are included in project.			
3	See Detail 1 - Rain Garden Section			





Ring Around The Garden Planting Plan

Groundcover List				
100	Giant Onion	Bulbs		
	Allium giganteum			
150	Autumn Crocuses	Bulb		
	Colchicum cilicicum			
150	Mixed Crocuses	Bulb		
	Crocuses			
200	Snowdrops	Bulb		
	Galanthus nivalis			
100	Mixed Lenten Roses			
	Helleborus 'Red Lady' Helleborus 'walhelivor' Helleborus 'Pink Lady' Helleborus niger 'Jacob'	Bulb		
100	Mixed Daffodils	Bulb		
	Narcissus	Dulb		
100	Periwinkle	#1 Pot		
	Vinca minor			

Plant List					
AC	2	Autumn Brilliance Serviceberry	B & B	12′	
		Amelanchier x grandiflora 'Autumn Brilliance'		Ht.	
сс	1	Eastern Redbud Tree	B & B	12′	
		Cercis canadensis		Ht.	
РО	2	American Sycamore	В&В	1.5"	
		Platanus occidentalis		Cal.	
Legend					

Legena

Property Line

Low Maintenance Turf

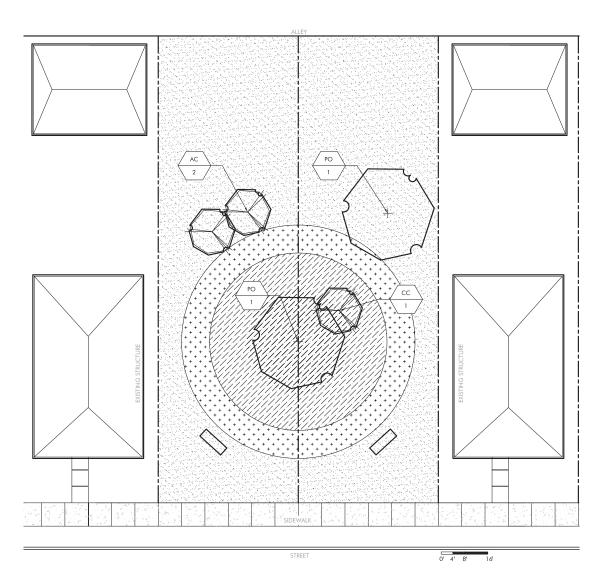
Groundcover Plantings

Rain Garden Seed Mix

Under

Understory Tree

+ Shade Tree



Ring Around The Garden Details

Detail 1 - Stormwater Cistern Section

A Property line - ensure water does not flow onto adjacent property

D Rain garden planting soil

 \langle B \rangle Existing grade

E Existing soil

C Proposed finish grade

